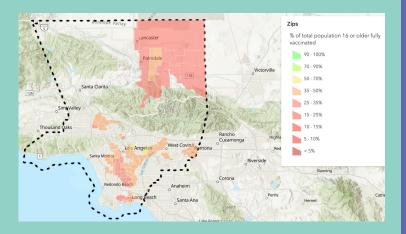


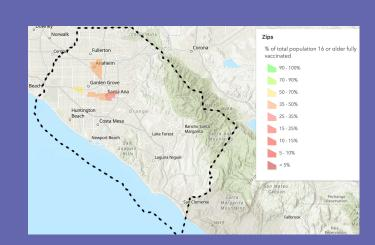
## WHO'S VACCINATED IN YOUR COUNTY?

Learn about Southern California's latest regional vaccine statistics \*Based on the percentage of each population fully vaccinated and over age 16

#### LOS ANGELES **COUNTY 40.32%**



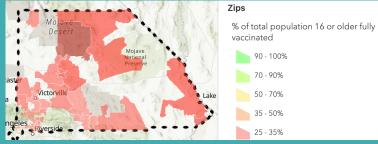
#### **ORANGE COUNTY 41.90%**



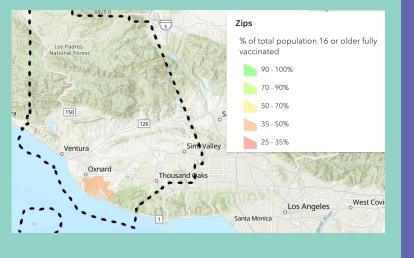
#### RIVERSIDE **COUNTY 34.59%**



#### SAN BERNARDINO **COUNTY 24.64%**



# **VENTURA**



#### **VACCINES IN ALL 5 COUNTIES**

In Los Angeles, Orange, Riverside, San Bernardino and Ventura Counties, 35.41% of the total population in all five counties over age 16 have been fully vaccinated.

### **Looking for** a COVID-19 vaccine?

California receives supplies of **COVID-19 vaccines every week!** There are many ways to find a vaccine appointment:

- Visit MyTurn.ca.gov or call (833) 422-4255
- Contact your doctor or health care provider

we get closer to ending the pandemic.

or visit VaccinateALL58.com.



#### TOGETHER WE **CAN END THE PANDEMIC**

Help residents stay safe and informed.

We are counting on SCANPH members to help spread the word to residents of affordable and permanent supportive housing.

California has expanded COVID-19 vaccine eligibility to everyone aged 16 and older. Together, we can #EndThePandemic - in all of California's 58 counties.